тне ТАНОЕ

OUR BLUEPRINT, YOUR FINGERPRINT.

PLAN 260

 Main Level:
 2,152 sq. ft.

 Lower Level:
 2,138 sq. ft.

 Total:
 4,290 sq. ft.



ELEVATION C w/ opt. stone

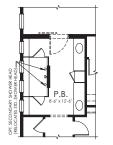






ELEVATION F w/ standard stone

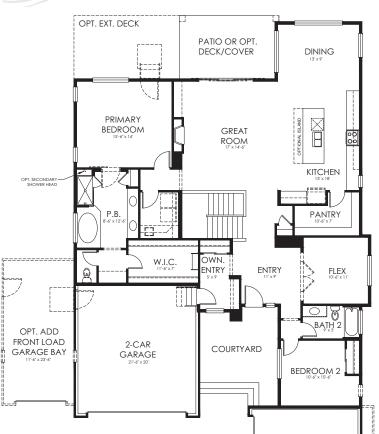
THE TAHOE

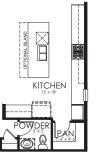


OPT. 4-PC SPA BATH



OPT. 5-PC SPA BATH





OPT. DBL. OVEN W/ OPT. POWDER BATH



OPT. GOURMET KITCHEN



OPT. POWDER Bath



OPT. BEDROOM #3



1-CAR GARAGE 18' x 13'-6"

OPT. GUEST SUITE +267 SF





MAIN

LEVEL 2,152 SF

Measurements are approximate. Buyers choice of features or options subject to stage of construction. In a continuing effort to enhance the product, Vantage reserves the right to modify or change floor plans, specifi cations, features, or options without prior notice.

© 2024 Vantage Homes Corporation Revision Date: May 2024

VHCO.COM



